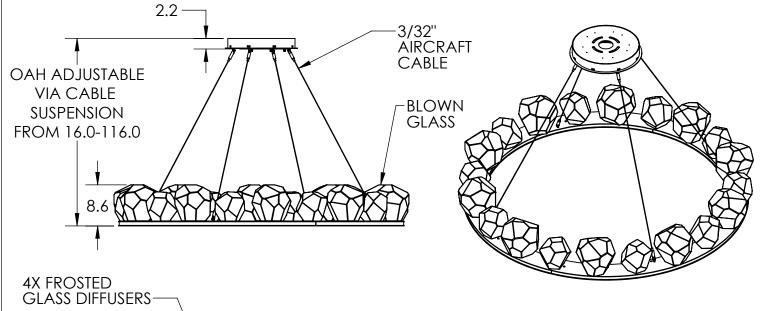
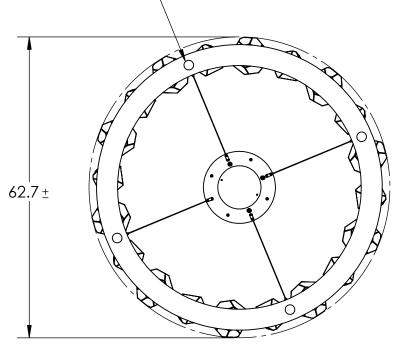
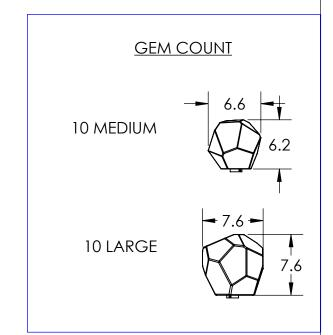
HAMMERTONSTUDIO**

SPECIFICATION DRAWING

Collection: GEM Product #: CHB0039-0J







Visit <u>hammertonstudio.com</u> for product options and specifications.

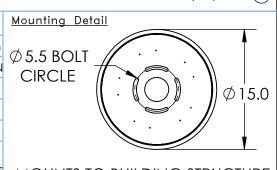
4/18/2018 (A)

Mounting Packet: Z	Weight(lbs.): 150	Electrical Type: LED		CCT: 2700 K	
UL Location: DRY		Elec. Qty:24	Wattage	: 47	Voltage: 120
Finish: SEE WEB SITE FOR OPTIONS		Source Lumens: 2436 UP 1369 DOWN			
Top Diffuser: CLOSED GLASS		Dimmable:Forward/Reverse Phase to 1%			
Bottom Diffuser: FROSTED GLASS		CRI: 90+	Power Factor: >0.9		

All fixtures created by Hammerton are handcrafted by artisans. Dimensions may vary up to 7/8".

© Copyright 2018. All rights in design, detail or invention of this drawing are reserved as the property of Hammerton. Any imitation or adaptation without written consent is strictly prohibited.

Hammerton Inc. 217 Wright Brothers Dr. Salt Lake City, UT 84116 (801)973-8095



MOUNTS TO BUILDING STRUCTURE